



LOCATION


LONG BEACH AREA
LESS THAN 700M FAR FROM THE SEA





THE LAND AREA IS 528M





FLAT TYPES

IT IS 5 STORY APARTMENT

TOTALLY 14 FLATS

4 UNITS 1+1

8 UNITS 2+1

2 UNITS PENTHOUSE+ROOF TERRACE

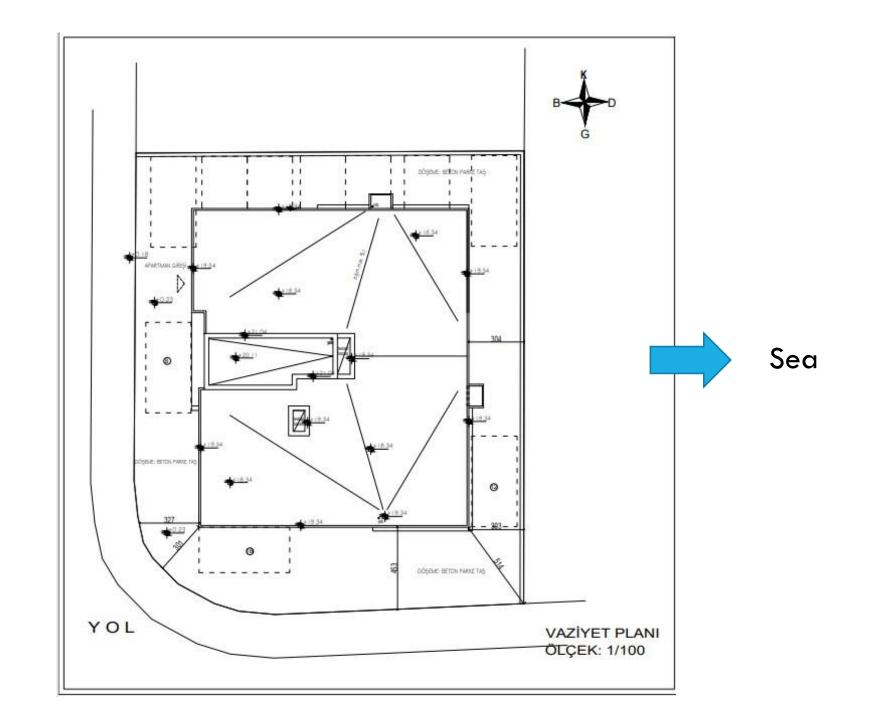






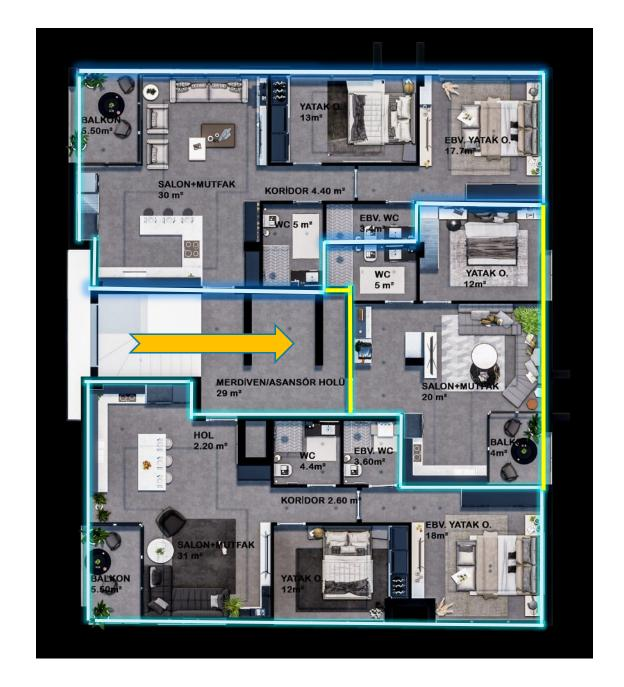






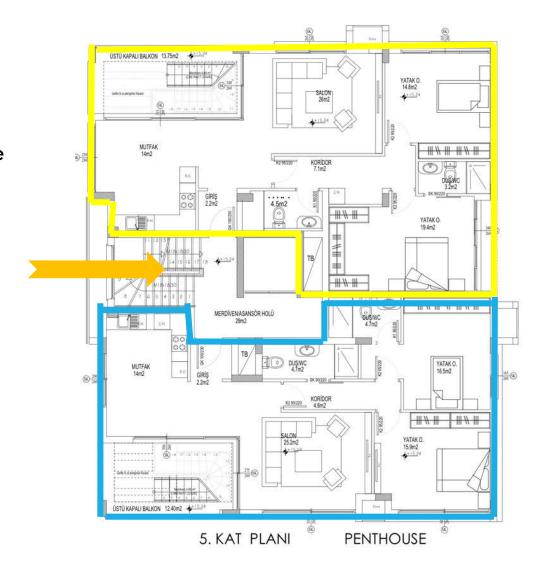
FLOORS PLAN

In each floor we have two 2+1And one 1+1And in 5^{th} floor we have 2 penthouse



PENTHOUSE PLAN

There are two pent houses+50 m private roof terrace



2+1


Left side of the staircase


Kitchen and living room	30 m
Corridor	4.40 m
Master bedroom	1 <i>7.</i> 7 m
Bedroom	13 m
WC	5 m
WC master	3.4 m
Balcony	5.50 m
Totally	95 m













2+1


Right side of the staircase

Kitchen and living room	31	m
Corridor	2.60	m
Master bedroom	18	m
Bedroom	12	m
WC	4.4	m
WC master	3.6	m
Balcony	5.50	m
Totally	95	m














1+1






Kitchen and living room 20 m
Bedroom 12 m
WC 5 m
Balcony 4 m
Totally 68 m






PENTHOUSE

Kitchen	14 m
living room	26 m
Corridor	7.1 m
Entrance	2.2 m
Master bedroom	19.4 m
Bedroom	14.8 m
WC	4.5 m
WC master	3.2 m
Balcony	5.50 m
Roof terrace	50 m
Totally	132+50







PAYMENT PLAN

40% Down payment
Rest till key handover jun 2025
5% Reservation

